# Information about the Symposium Venue



### **Access Information**

### **Access to Nagoya and Symposium Venue**

Nagoya is the Capital of Aichi Prefecture, and is located in the Tokai area, which is geographically the central part of Japan. To get to Nagoya from overseas, you can fly to either Tokyo, Osaka, or directly to Nagoya, which are the main routes. To get to Nagoya area within Japan, using JR (Japan Rail) trains from the major cities or airports will be most convenient. To get to Nagoya University in Nagoya area, use subway trains. Please allow 10 minutes to transfer at Nagoya station since the Sinkansen (bullet train) station and subway station are opposite side of the Nagoya station.

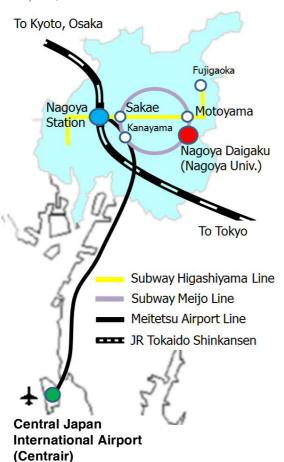
### From Narita (Tokyo) airport to Nagoya

Narita airport – Shinagawa by JR Narita express (68 minutes, every 30 minutes) Shinagawa – Nagoya by JR Shinkansen (94 minutes, every 10 minutes) 13,140 JPY

Alternative (less expensive) route Narita airport – Shinagawa by Keisei line (75 minutes, every 20 minutes, you may need to change trains at Keisei-Takasago) 1260 JPY less expensive than above

### From Haneda (Tokyo) airport to Nagoya

Haneda airport – Shinagawa by Keikyu line (13 minutes, every 10 minutes) Shinagawa – Nagoya by JR Shinkansen (94 minutes, every 10 minutes) 10,770 JPY





#### From Kansai (Osaka) airport to Nagoya

Kansai airport – Shin-Osaka by JR Haruka express (49 minutes, every 60 minutes)
Shinagawa – Nagoya by JR Shinkansen (51 minutes, every 10 minutes)
7.610 JPY

#### From Centrair (Nagoya) airport to Nagoya

Centrair airport – Nagoya by Meitetsu Line (35 minutes, every 30 minutes) 870 JPY (+350 JPY for seat reservation) Additional seat-reservation-only trains run every 30 minutes

# From Centrair (Nagoya) airport to Kanayama, Sakae and Nagoya Univeristy

Centrair airport – Kanayama by Meitetsu Line (32 minutes, every 30 minutes) 810 JPY (+350 JPY for seat reservation) Additional seat-reservation-only trains run every 30 minutes

Kanayama – Sakae by subway Meijo line (CW) (7 minutes, every 7-10 minutes) 210 JPY

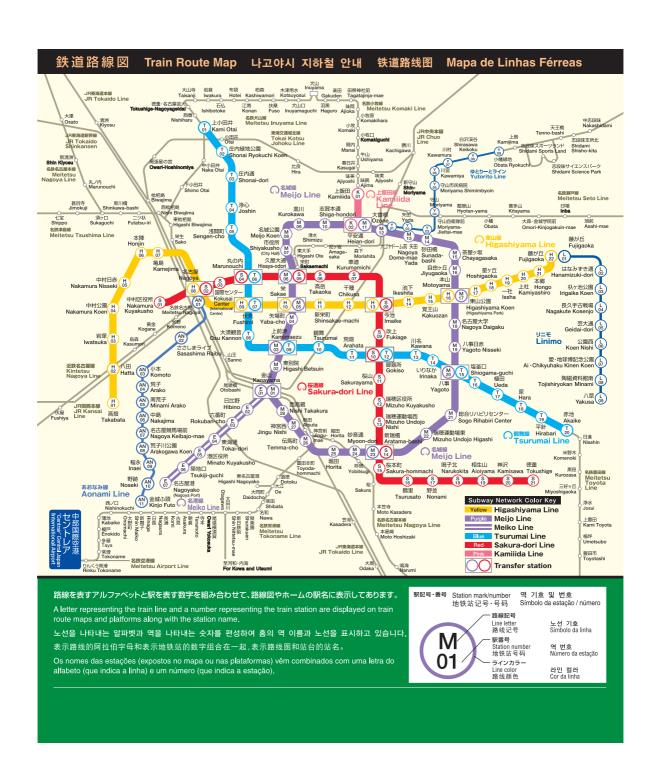
Kanayama – Nagoya Daigaku (Univeristy) by subway Meijo line (CCW) (21 minutes, every 7-10 minutes) 270 JPY

#### From Nagoya to Sakae

Nagoya – Sakae by Subway Higashiyama Line (5 minutes, every 3-5 minutes) 210 JPY

#### From Nagoya to Nagoya University

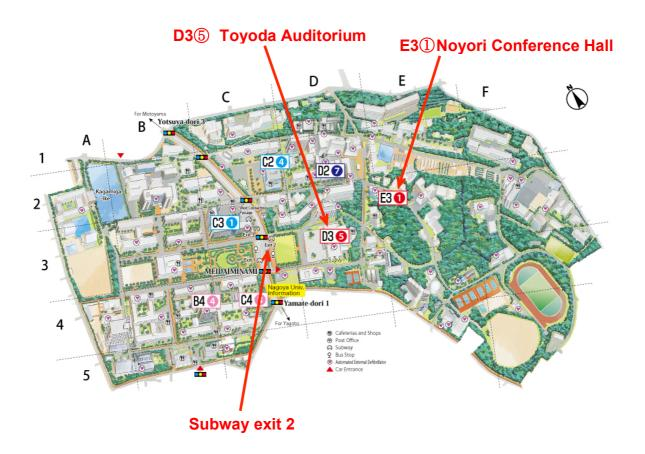
Nagoya – Motoyama by Subway Higashiyama Line (15 minutes, every 3-5 minutes) Motoyama – Nagoya Daigaku (University) by Subway Meijo Line (CW) (2 minutes, every 7-10 minutes) 270 JPY



### Symposium venue

The symposium will be held at the Nagoya University Toyoda Auditorium and Noyori Conference Hall on the main (Higashiyama) campus of Nagoya University, which is located at the east part of the city. The Toyoda Auditorium was built and donated by Toyota Motor Co., Ltd. to facilitate the development of education and research, and promote the academic culture of Nagoya University. The Toyoda Auditorium and the Noyori Conference Hall are located within a few minute walk from EXIT No.2 of the Nagoya Daigaku (Nagoya University) Station of the Nagoya city subway.

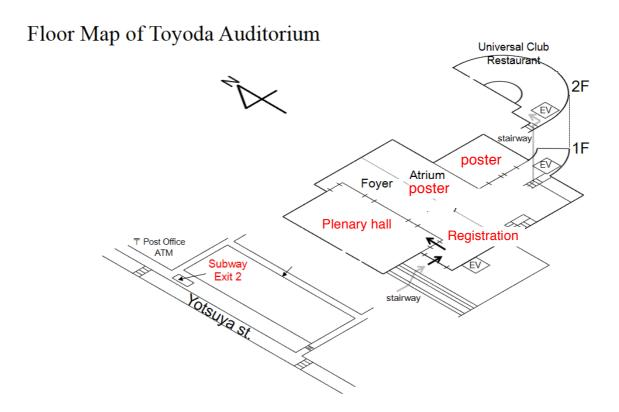


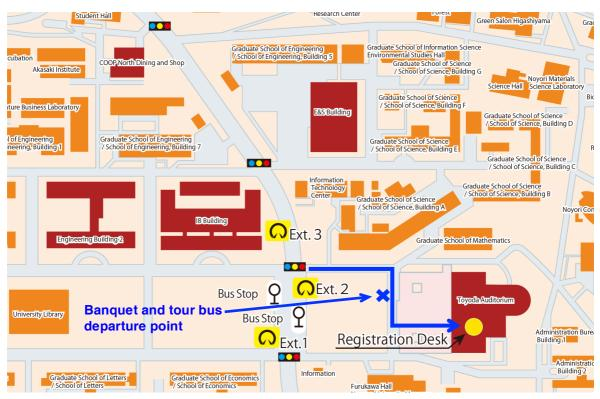


# **Toyoda Auditrium**

Plenary sessions and some of parallel sessions are held at the main hall of the Toyoda Auditrium. Posters are displayed at the lobby and atrium area. Regstration desk is located at the entrance of the auditorium. Refreshments are served in the poster presentation area. We have lounge area on the 2<sup>nd</sup> floor where you may eat lunches and have discussions.

If you want to hold informal meetings during the symposium, please let us know. We have several rooms available on the 3<sup>rd</sup> floor of the auditorium.

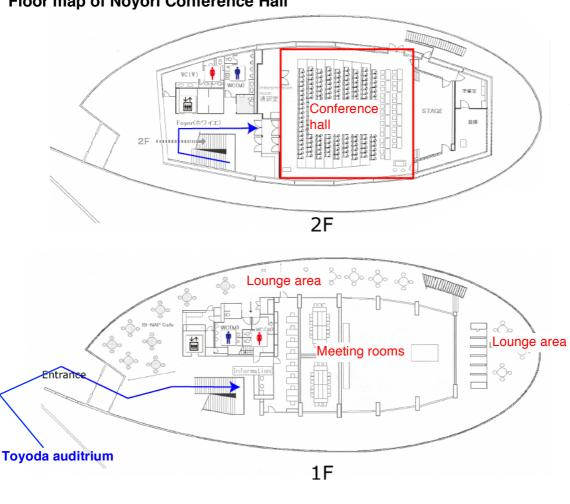




# **Noyori Conference Hall**

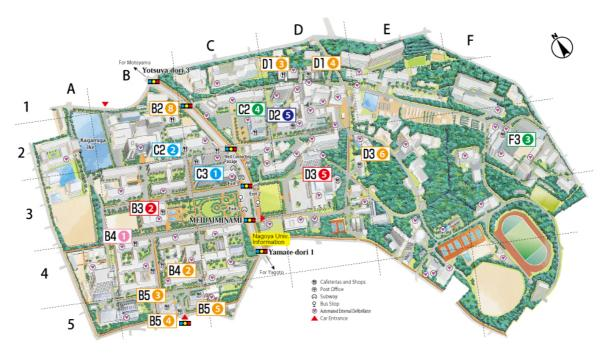
Some of parallel sessions are held at the mail hall of the Noyori Conference Hall. The main hall is located on the 2<sup>nd</sup> floor of the building. Please do not bring foods to the 2<sup>nd</sup> floor. You may eat lunches at lounge area and meeting rooms on the 1<sup>st</sup> floor of the building.

## Floor map of Noyori Conference Hall





# **Cafeteria and Shops**



- **B32** STARBUCKS COFFEE
- D35 Restaurant UNIVERSAL CLUB
- B41 PRANZO
- **B41** PHONON CAFE ROOM
- D25 Craig's Cafe SEATTLE ESPRESS
- C22 Cafeteria NANAMI-TEI
- C24 Restaurant Chez Jiroud
- C31 IB Café
- F33 NU CO-OP Shop
- B28 NU CO-OP North Cafeterias & Shops
- B42 Family Mart ("convenience")
- C31 Family Mart ("convenience")
- B53 South Cafeteria
- B54 NU CO-OP South Cafeterias & Shops
- **B5** Amenity House
- D13 FOREST Books & Café
- D14 Green Salon Higashiyama (Japanese restaurant)
- D36 Staff Hall (Cafeteria)

#### **Network Access**

WiF access is available in the most of part of the University. Please select SSID: nuwnet1x and provide user ID and password given at the registration. (It should be printed on your name tag.)

### **Conference Hall Rules**

- (1) All of the session rooms are strictly "No Smoking" area. Smoking is only permitted in designated areas.
- (2) Both of the oral presentation halls (Toyoda Auditrium Hall and Noyori Conference Hall) are "No Drinking" and "No Eating" areas. Refreshments will be available in the poster presentation area of the Toyoda Auditrium during coffee breaks and poster sessions. You may eat lunches on the 2<sup>nd</sup> floor of the Toyoda Auditrium or on the 1<sup>st</sup> floor of the Noyori Conference Hall where we have tables and chairs.

### **Instructions for Presentations**

- (1) In each of the oral presentation hall, a PC projector is available. We recommend you to use your own PC for the presentation, although English MacBook Air will also be provided for presentation. The connection and the compatibility of your computer with the projector should be tested prior to the session. Two separate signal cables are available. The next speaker should connect his/her computer to the projector using an open cable while waiting for his/her turn.
- (2) The poster panel can accommodate posters up to 113 cm (width) x 162 cm (height). Please make your poster to fit this space. The paper number will be indicated on the panels. Tapes for mounting posters will be supplied at the poster presentation area. Do not use any pins to mount posters.

### Nagoya City Guide

#### **Nagoya Castle**

Nagoya Castle was build by Ieyasu Tokugawa, the first shogun of the Edo shogunate in 1612. Most of the original buildings were burned down in 1945 during the World War II. The current donjon was reconstructed in 1959. "Kinshachi" (golden killer whale) is a symbol of the Nagoya Castle.

#### Tokugawa garden and Tokugawa art museum

Tokugawa garden was once a residence of the old samurai manor and the Museum preserves the extensive holdings of the Owari branch of the Tokugawa family, including National Treasures, such as the "Tale of Genji" picture scrolls, and 59 registered Important Cultural Properties.

#### Atsuta Shrine (see the right map)

Atsuta Shrine was founded more than 1,500 years ago by Emperor Keiko. Although most Japanese major shrines are rebuilt every 60-120 years, the strcture of Atsuta Shrine should reflect old style. It enshirines the sacred sword, "Kusanagi no tsurugi", which is one of Three Sacred Treasures of Japan. Three Sacred Treasures of Japan represented the authority and stature of Japan's emperors. (General public cannot see it.)

Banquet is held at the wedding ceremony hall of this shrine.

### **Attractions outside of Nagoya**

#### Ise Grand Shrine

Ise Grand Shrine enshrines Amaterasu Omikmai, the supreme deity, who is the ancestor of Japanese emperors. It is 100 km away from Nagoya.

#### **Inuyama Castle**

Inuyama Castle was built in 1537 and one of the oldest castles in Japan. It is also a national treasure of Japan. Nearby Urakuen garden has several teahouses, one of which is also a national treasure of Japan.

### Meiji village

This park reproduces an old Japanese town in Meiji period (1868-1912) with sixty Meiji buildings that have been brought and rebuilt.

# Nagoya cuisines (biased list)

Miso-katsu: Pork cutlet with miso saurce

Miso-nikomi: Udon noodle cooked with miso soup

Miso-oden: Boiled vegitables and fish paste with miso saurce

**Hitsumabushi:** Cooked eal over rice, you eat it in three different ways **Tebasaki:** Fried chicken wings with spicy teriyaki sauce (sort of)

**Kishimen:** Flat udon noodle (I may be killed by Nagoya natives by describing it this way)

**Ogura toast:** Sweet red bean paste sandwitched by toasted bread

**Ankake spagetti:** Spagetti with spicy meat sauce with vegitables and Vienna sausages **Taiwan ramen:** Ramen noodle with spicy soup, but it does not really originate from Taiwan

Please see this site for more details and restaurants, <a href="http://www.nagoya-info.jp/en/eat/">http://www.nagoya-info.jp/en/eat/</a>



