

FSSC Science Tools

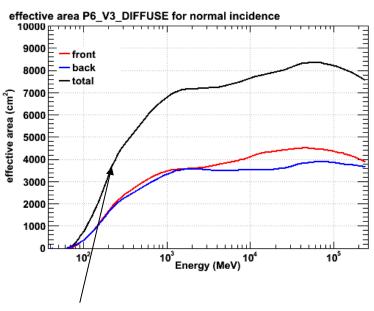
Data Selection and Caveats

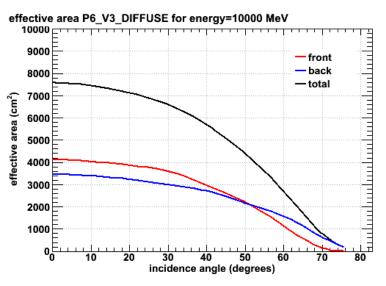
Science Support Center



Event selection

- Use Events >100 MeV for spectral analysis
 - To avoid spurious features due to rapidly changing effective area with energy and because of residual uncertainty in the instrument response.





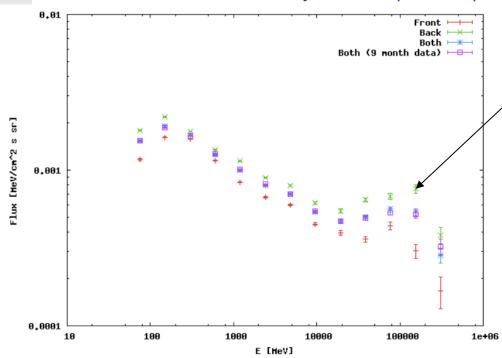
Small uncertainty in energy scale results in relatively large systematic error in final result.

Science Support Center



Event selection

- Use "Diffuse" class for diffuse, extended, and point source analysis. (evclsmin=3, evclsmax=4). **NOTE this applies to P6 IRFs only, future recommended event selections might change.**
 - "Transient" and "Source" event classes have higher charged-particle background contamination and may result in spurious spectral features.

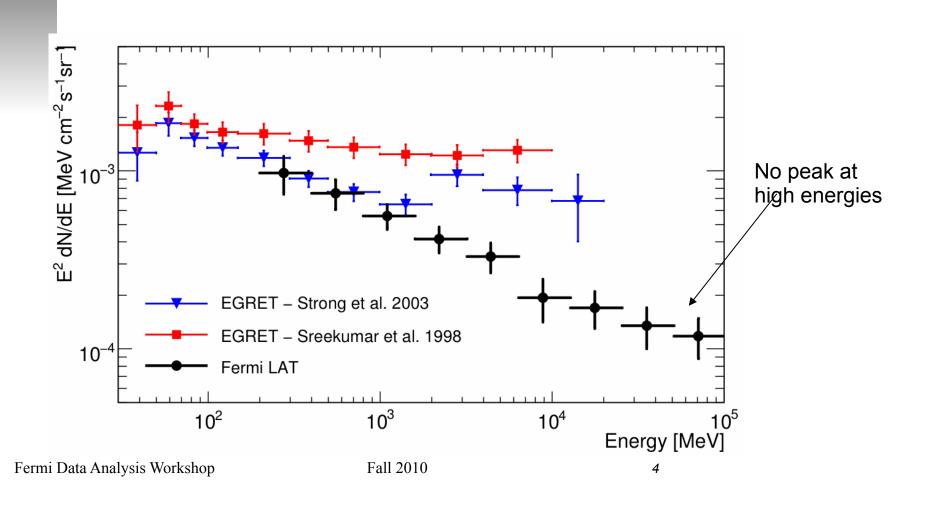


Residual cosmic-ray (charged particle) background.

Spectral templates are provided for the **diffuse class** event selection that allow you to account for the presence of residual cosmic-ray backgrounds in your model fits.



Isotropic gamma-ray spectrum (for comparison)



Science Support Center



NEW! "DataClean" Event Class

"DataClean" Selection (EVENT CLASS=4) available in Nov 2010 data release

- Subset of the Pass 6 "Diffuse" class reduces spurious spectral features
- Useful for spectral analysis that integrates large regions of sky and for Galactic diffuse analysis above 20 GeV. See LAT data caveats: http://fermi.gsfc.nasa.gov//ssc/data/analysis/LAT_caveats.html
- Not generally recommended for analysis of point sources or moderately extended sources (e.g. SNR) because of reduced effective area

Nov 17 2010 Science Tools include P6_V3_DATACLEAN IRFs.

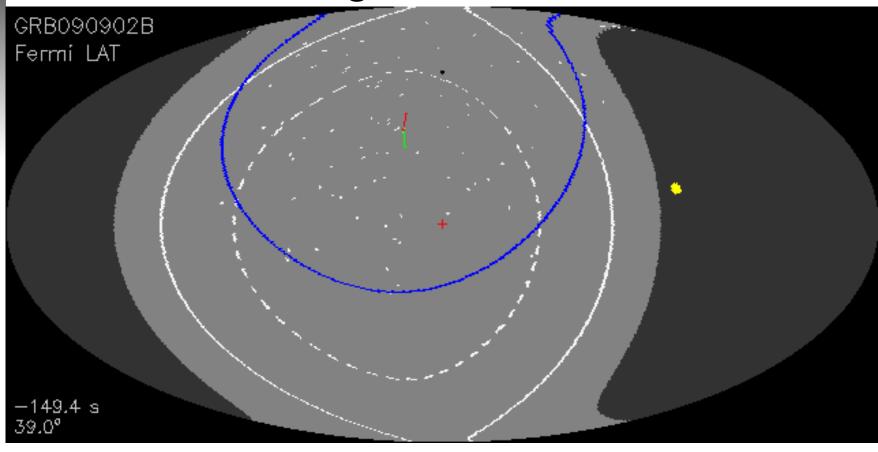
Corresponding isotropic spectral template available with FSSC Documentation

Caution: Don't exclude "DataClean" events from "Diffuse" or "Transient" class analysis. Maximum event class is 4. To select "Diffuse" class events for standard analysis, use gtselect evclsmin=3 evclsmax=4


Science Support Center



The Earth is Bright!



Exclude all periods where the edge of your region of interest comes within 8 deg of the Earth's limb (zenith angle of 105 deg)





Caveats Documentation

